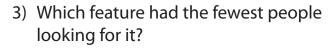
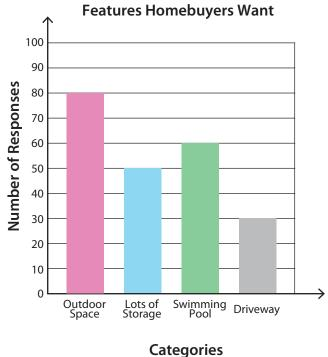
Reading and Interpreting Scaled Bar Graphs

 A home builder conducted a survey to find out what people looked for while buying new homes. Their responses were recorded in a bar graph. Read the graph and answer the questions.

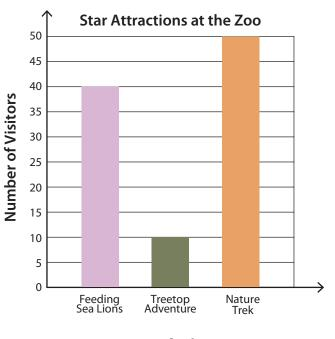








2) The management of a zoo asked its visitors what they liked the most about the zoo and recorded their favorite attractions on a bar graph. Read the graph and answer the questions.



- 1) How many visitors were enthusiastic about feeding the sea lions?
- 2) How many more visitors liked feeding sea lions than treetop adventure?
- 3) Find the number of visitors who liked treetop adventure and nature trek.