

Complementary Angles

1) Find the pair of angles that are complementary.

- a) $52^\circ, 38^\circ$ b) $57^\circ, 44^\circ$ c) $28^\circ, 54^\circ$ d) $74^\circ, 30^\circ$

2) Which pair of angles is not complementary?

a

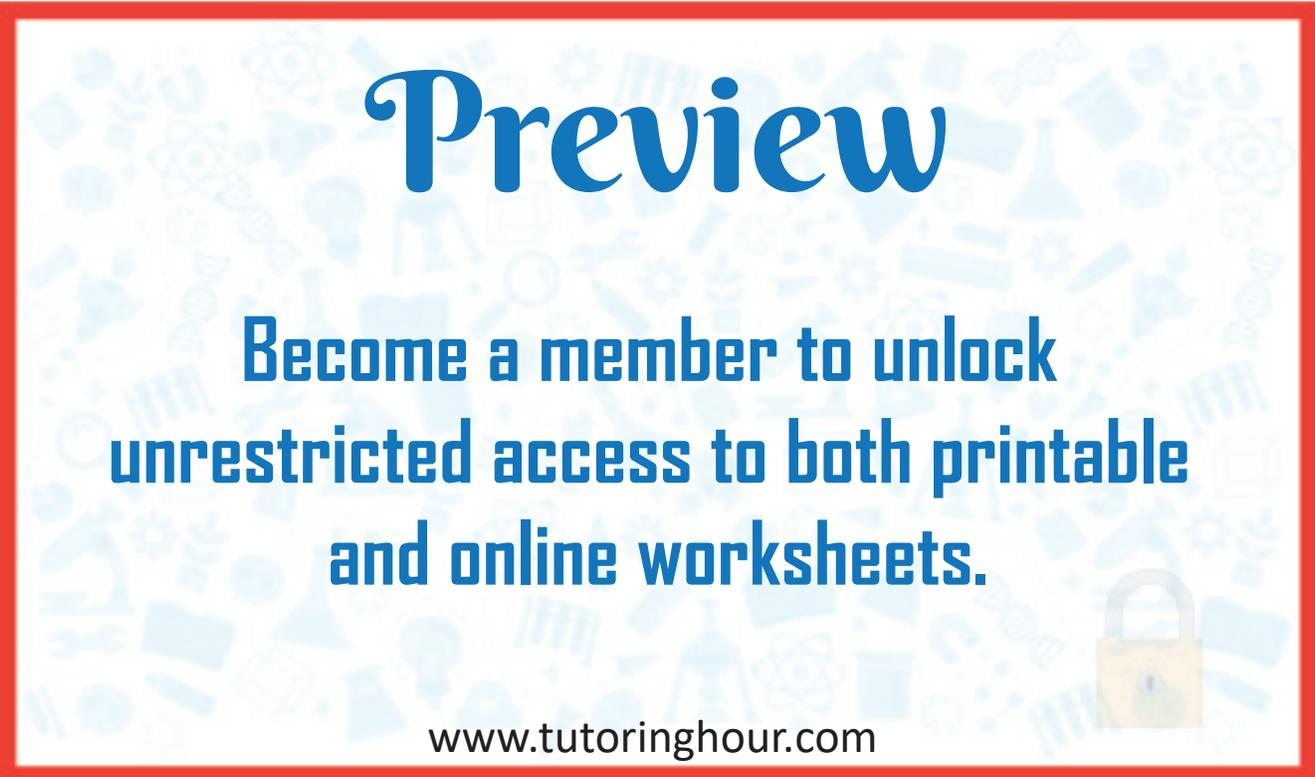
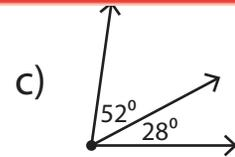
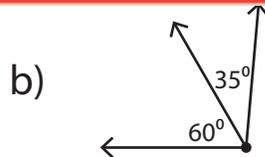
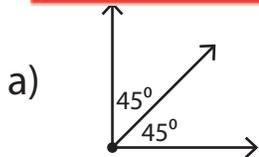
Preview

3) W

**Become a member to unlock
unrestricted access to both printable
and online worksheets.**

4) W

www.tutoringhour.com

5) Find the pair of angles that are not complementary.

- a) $56^\circ, 34^\circ$ b) $71^\circ, 19^\circ$ c) $12^\circ, 78^\circ$ d) $22^\circ, 58^\circ$